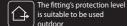
Iedix LED lighting fitting MOZA



Mounting in a Ø60 junction box.



outdoor

MOZA is a high quality LED fitting with decorative and application features. It is used for lighting corridors, passageways, for decorative lighting of furniture and lighting arrangement in the interior design. The features of the fitting:

- easy mounting with a double-sided adhesive tape, glue or mounting screws (a dedicated mounting to the Ø60 junction box)
- protection degree IP44 allows for outdoor mounting
- · luminous flux emitted in two planes: lower and front
- excellent lighting parameters obtained by applying the highest quality LED diodes by CREE
- · repeatability of the light colour
- · high lighting output with minimum power consumption
- high quality and durability estimated to light continuously for five years (~40 000 h).

CAUTION:

۲

- Power supplies of ZNP and ZNN series and of ZNM series in 14 V DC version by Zamel are used to supply the fittings.
- · Power supply should be adjusted to the number of powered fittings.
- The fitting with RGB diodes requires an additional, external RGB controller it is recommended to use Zamel controllers with the following symbols SLR-11, SLR-12 and SLR-13.



furniture, decorative lighting

Za//el

۲

LED lighting fitting **MOZA**



ledix

14 V DC



Made in EU

۲

za/lel

Zamel Sp. z o.o. PL 43-200 Pszczyna, ul. Zielona 27, Poland tel: +48 32 449 15 00, fax: +48 32 449 15 02 e-mail: ledix@ledix.pl, www.ledix.pl

14 V DC; IP44 weight: 129 g

Declaration of Conformity is on www.ledix.pl



The symbol means selective collecting of electrical and electronic equipment. It is forbidden to put the used equipment together with other waste.

Made in EU 01-211 ENG Ver. 04



Supply voltage	14 V DC	
Power consumption	0,56 W – cold white 0,42 W – warm white 0,28 W – red 0,28 W – green 0,28 W – blue 0,84 W – htting with RGB LED diodes	
	cold white	warm white
Colour rendering index Ra	71	80
Colour temperature T _C [K]	5900	3100
Luminous flux Ø [lm]	19	13
Luminous efficiency [lm/W]	34	31
IP44 Protection degree suitable for outdoor use IP44 Image: State of the stateo		ight source - four LED diodes uilt-in LED diode current tabilization system

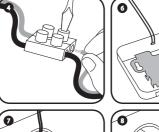
MOUNTING

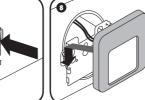
۲

The device is designed for single-phase installation and must be installed in accordance with standards valid in a particular country. Installation, connection and control should be carried out by a qualified electrician staff, who act in accordance with the service manual and the device functions.

MOZA fitting is designed for mounting in Ø60 junction box.

- 1. Disconnect power supply by the phase fuse, the circuit-breaker or the switch- disconnector combined to the proper circuit.
- 2. Check if there is no voltage on connection cables by means of a special measure equipment.
- 3. Connect the 14 V DC power supply to 230 V AC.
- Connect the output cables of the power supply with the fitting cables with proper polarity (red wire of the fitting means "," power).
- In case of a fitting with RGB LED diodes the power supply output cables should be connected to corresponding terminals of the RGB controller. The RGB fitting cables with proper sequence should be connected with the RGB controller.
- Remove the mounting element by sliding it down the fitting and holding it – when necessary use flat screwdriver as presented on image.
- Screw the mounting element in the target place or in Ø60 junction box with mounting screws, in accordance with the indicated direction shown in the fitting,
- Put the fitting back on the mounting element.
- 9. Switch on the power supply from the mains.
- Check if the fitting works properly.

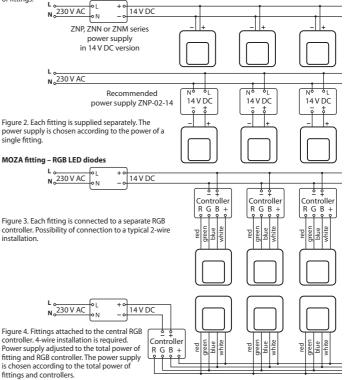




INSTALLATION EXAMPLES

MOZA fitting – single colour LED diodes

Figure 1. Fittings connected in a parallel way. The power supply is chosen according to the number of fittings.



CAUTIONS

•

- 14 V DC power supplies from the Zamel product offer (ZNP, ZNN, ZNM series) should be used to supply the fittings.
- Power supply must be chosen according to the amount of fittings and the way of their installation.
- The light source in fittings is not replaceable if damaged, replace the entire fitting.
- In case of fittings with standard light colours, the red wire means "+" power.
- · Fittings with RGB LED diodes require an additional external RGB controller.
- One central RGB controller can be used for a few fittings (4 wire installation) or a separate controller for each fitting (2 - wire installation).
- In case of RGB controllers, it is recommended to use the controllers from the Zamel product offer with the following symbols SLR-11, SLR-12, SLR-13.
- The manufacturer is not liable for damage caused by improper installation and use of the product.

۲