# ledix **LED lighting fitting** RUBI



# Recessed installation in a hole of Ø = 60 mm

The fitting's protection level is suitable to be used outdoor

**Application:** 

RUBI is a high quality LED fitting with decorative and application features. It is used for lighting corridors, passageways, for decorative lighting of furniture and lighting arrangement in the interior design. The features of the fitting:

- IP56 protection level enables mounting outdoor,
- excellent lighting parameters obtained by applying the highest quality LED diodes,
- · repeatability of the light colour,
- · high lighting output with minimum power consumption,
- · high quality and durability estimated to light continuously for five years (~40 000 h).

### CAUTION:

۲

- Power supplies of ZNP and ZNN series and of ZNM series in 14 V DC version by Zamel are dedicated to supply the fittings.
- Power supply should be adjusted to the number of powered fittings.
- The fitting with RGB diodes requires an additional, external RGB controller - it is recommended to use Zamel controllers with the following symbols SLR-11, SLR-12 and SLR-13.



furniture, decorative lighting

# za//el

۲

# **LED lighting fitting RUBI**

**Lighting Fitting colour** 

itain Graph 0ld Gold



ledix

**14 V DC** 



Made in EU

۲

# <u>www.ledix.pl</u>

Power / Light colour **0,28**1 Blue

Cold Whi Warm W 0,42 W

**0,28** Red

**0,28** Greer

RGB

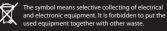
Zamel Sp. z o.o. PL 43-200 Pszczyna, ul. Zielona 27, Poland tel: +48 32 449 15 00, fax: +48 32 449 15 02

14 V DC; IP56 weight: 73 g

za//el

Declaration of Conformity is on www.ledix.pl





Made in EU

09-211 ENG Ver. 05

e-mail: ledix@ledix.pl, www.ledix.pl

TECHNICAL DATA		
Supply voltage	14 V DC	
Power consumption	0,56 W – cold white 0,42 W – warm white 0,28 W – red 0,28 W – green 0,28 W – blue 0,84 W – fitting with RGB LED diodes	
	cold white	warm white
Colour rendering index R <sub>a</sub>	71	80
Colour temperature T <sub>C</sub> [K]	5900	3100
Luminous flux Ø [lm]	28	25
Luminous efficiency [lm/W]	68	60
IP56 Protection degree suitable for outdoor use 4xLED Light source - four LED diodes   Image: Comparison of the protection degree suitable for outdoor use Image: Comparison of the protection degree suitable for outdoor use Built-in LED diode current		

# MOUNTING

۲

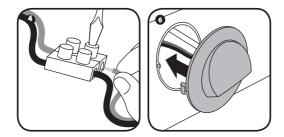
RUBI fitting is designed to be mounted in an opening or in Ø60 junction box.

The device is designed for single-phase installation and must be installed in accordance with standards valid in a particular country. Installation, connection and control should be carried out by a qualified electrician staff, who act in accordance with the service manual and the device functions.

- 1. Disconnect power supply by the phase fuse, the circuit-breaker or the switch- disconnector combined to the proper circuit.
- 2. Check if there is no voltage on connection cables by means of a special measure equipment.
- 3. Connect the 14 V DC power supply to 230 V AC.

with photovoltaic cells

- Connect the output cables of the power supply with the fitting wires with proper polarity (red wire of the fitting means "+" power).
- In case of a fitting with RGB LED diodes the power supply output cables should be connected to corresponding terminals of the RGB controller. The RGB fitting cables with proper sequence should be connected with the RGB controller.
- 6. Mount the fitting in the opening or in Ø60 junction box.
- 7. Switch on the power supply from the mains.
- 8. Check if the fitting works properly.

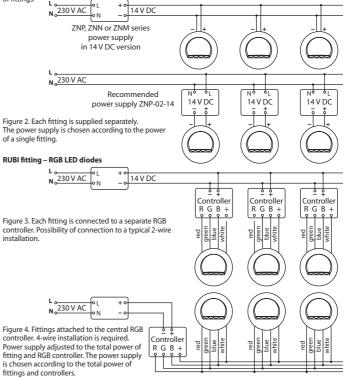


const stabilization system

# INSTALLATION EXAMPLES

RUBI fitting – single colour LED diodes

Figure 1. Fittings connected in a parallel way. The power supply is chosen according to the number of fittings.



## CAUTIONS

- 14 V DC power supplies from the Zamel product offer (ZNP, ZNN, ZNM series) should be used to supply the fittings.
- Power supply must be chosen according to the amount of fittings and the way of their installation.
- The light source in fittings is not replaceable if damaged, replace the entire fitting.
- In case of fittings with standard light colours, the red wire means "+" power.
- Fittings with RGB LED diodes require an additional external RGB controller.
- One central RGB controller can be used for a few fittings (4 wire installation) or a separate controller for each fitting (2 wire installation).
- In case of RGB controllers, it is recommended to use the controllers from the Zamel product offer with the following symbols SLR-11, SLR-12, SLR-13.
- The manufacturer is not liable for damage caused by improper installation and use of the product.