LED lighting fitting SONA

ledix



Surface mounting by means of adhesive tapes or mounting glues



The fitting's protection level is suitable to be used outdoor

SONA is a high quality LED fitting with decorative and application features. It is used for lighting corridors, passageways, for decorative lighting of furniture and lighting arrangement in the interior design. The features of the fitting:

- · easy mounting by means of double-sided adhesive tape or mounting glues,
- protection degree IP44 allows for outdoor mounting
- excellent lighting parameters obtained by applying the highest quality LED diodes by CREE
- · repeatability of the light colour
- high lighting output with minimum power consumption
- high quality and durability estimated to light continuously for five years (~40 000 h).

CAUTION:

- Power supplies of ZNP and ZNN series and of ZNM series in 14 V DC version by Zamel are dedicated to supply the fittings.
- · Power supply should be adjusted to the number of powered

 The fitting with RGB diodes requires an additional, external RGB controller - it is recommended to use Zamel controllers with the following symbols SLR-11, SLR-12 and SLR-13.



Application:





furniture. decorative lighting za/MeL

14 V DC

LED lighting fitting

SONA

ledi>



Made in EU

(1)

za/MeL

Zamel Sp. z o.o.

PL 43-200 Pszczyna, ul. Zielona 27, Poland tel: +48 32 449 15 00, fax: +48 32 449 15 02 e-mail: ledix@ledix.pl, www.ledix.pl

14 V DC; IP44

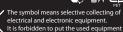
weight: 38 g



Declaration of Conformity is on www.ledix.pl







together with other waste.

Made in EU

12-111 ENG Ver. 04

Lighting Fitting colour



Power / Light colour



www.ledix.pl

Kartonik SONA bez ramki NT 14 V GB.indd 1



TECHNICAL DATA			
Supply voltage	14 V DC		
Power consumption	0,56 W – cold white 0,42 W – warm white 0,28 W – red 0,28 W – green 0,28 W – blue 0,84 W – fitting with RGB LED diodes		
	cold white	warm white	
Colour rendering index Ra	71	80	

	cold white	warm wnite
Colour rendering index Ra	71	80
Colour temperature T _C [K]	5900	3100
Luminous flux Ø [lm]	23	15
Luminous efficiency [lm/W]	41	36





Protection degree suitable for outdoor use



4xLED Light source - four LED diodes



The fitting cooperates with photovoltaic cells

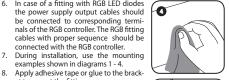


MOUNTING

SONA fitting is designed for mounting by means of a double-sided adhesive tape or mounting

The device is designed for single-phase installation and must be installed in accordance with standards valid in a particular country. Installation, connection and control should be carried out by a qualified electrician staff, who act in accordance with the service manual and the device functions.

- 1. Disconnect power supply by the phase fuse, the circuit-breaker or the switch- disconnector combined to the proper circuit.
- 2. Check if there is no voltage on connection cables by means of a special measure equipment.
- 3. Connect the 14 V DC power supply to 230 V AC.
- 4. Prepare the surface to which the fitting is to be mounted the surface must be clean and dry.
- 5. Connect the output cables of the power supply with the fitting wires with proper polarity (red wire of the fitting means "+" power).
- 6. In case of a fitting with RGB LED diodes the power supply output cables should be connected to corresponding terminals of the RGB controller. The RGB fitting cables with proper sequence should be connected with the RGB controller.
- 7. During installation, use the mounting examples shown in diagrams 1 - 4.
- et to mount the fitting. Tighten the fitting to the mounting sur-
- face. 10. Switch on the power supply from the
- 11. Check if the fitting works properly.







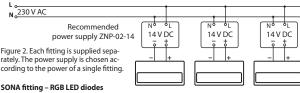


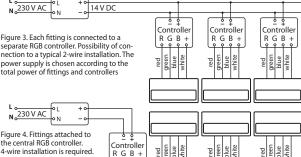


SONA fitting - single colour LED diodes



Figure 1. Fittings connected in a parallel way. The power supply is chosen according to the number of fittings.





CAUTIONS

The power supply is chosen

fittings and controllers.

according to the total power of

- 14 V DC power supplies from the Zamel product offer (ZNP, ZNN, ZNM series) should be used to supply the fittings.
- Power supply must be chosen according to the amount of fittings and the way of their installation.
- The light source in fittings is not replaceable if damaged, replace the entire fitting.
- In case of fittings with standard light colours, the red wire means "+" power.
- · Fittings with RGB LED diodes require an additional external RGB controller (one central RGB controller can be used for a few fittings or a separate controller for each fitting).
- In case of RGB controllers, it is recommended to use the controllers from the Zamel product offer with the following symbols SLR-11, SLR-12, SLR-13.
- · The manufacturer is not liable for damage caused by improper installation and use of the product.



