### VOLTAGE ASYMMETRY SENSOR CAM - 01 INSTRUCTION MANUAL



ZAMEL Sp. z o.o.



ul. Zielona 27, 43-200 Pszczyna, Poland Tel. +48 (32) 210 46 65, Fax +48 (32) 210 80 04 www.zamelcet.com, e-mail: marketing@zamel.pl

#### **DESCRIPTION**

The CAM-01 phase sequence sensor device is used to protect devices powered from a three-phase installation (e.g. a motor) from being damaged in case of phase voltage switch off or phase voltage asymmetry. Operation voltage threshold value can be adjusted by a user by means of a potentiometer. The system does not protect from voltage drop asymmetry and it is powered from L1 phase. The switch off delay and voltage hysteresis cause the system is resistant to momentary voltage changes.

#### **FEATURES**

- · Phase fading protection,
- voltage asymmetry protection,
- phase voltage indicators,
- (asymmetry) switch on threshold regulation,
- · switch off delay and voltage hysteresis
- resistant to momentary voltage drops,
- momentary voltage fading protection max 10A capacity,
- · monomodular casing,
- TH-35 DIN rail installation.

#### TECHNICAL PARAMETERS

#### CAM - 01

Supply cables: L1, N

Input rated voltage / supervised: 230/400 V AC

Input voltage tolerance: from -15 to +10%

Rated frequency: 50 / 60 Hz

Rated current: 34 mA

Phase voltage indicators: 3x LED red

Measure terminals: L1, L2, L3

Voltage threshold adjustment: 170 ÷ 200 V

Voltage hysteresis: approx. 10 V

Switch on delay t<sub>1</sub>: 5 sec -10 sec

Switch off delay t<sub>2</sub>: 1sec - 5 sec

Output relay parameters: | 1NO/NC - 10 A / 250 V AC1 2500 VA

Number of terminal clamps: 7

Section of connecting cables: 0,2 ÷ 2,50 mm<sup>2</sup>

Ambient temperature range: from -20 to +60 °C

Operating position: | free

Mounting: TH35 rail (acc PN-EN 60715)

Protection degree: | IP20 (PN-EN 60529)

Protection class: II

Overvoltage category: II

Pollution degree: 2

Rated impulse withstand voltage: 2 kV (PN-EN 61000-4-5)

Dimensions: monomodular (17,5 mm) 90x17,5x66 mm

Weight: 76 g

Reference standards: PN-EN 60730-1 PN-EN 60730-2-1

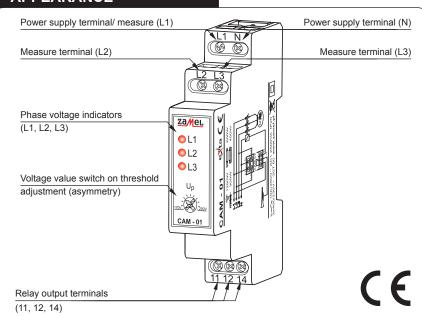
PN-EN 61000-4-2,3,4,5,6,11



The device is designed for three-phase installation and must be installed in accordance with standards valid in a particular country. The device should be con-

nected according to the details included in this operating manual. Installation, connection and control should be carried out by a qualified electrician staff, who act in accordance with the service manual and the device functions. Disassembling of the device is equal with a loss of guarantee and can cause electric shock. Before installation make sure the connection cables are not under voltage. The cruciform head screwdriver 3,5 mm should be used to instal the device. Improper transport, storage, and use of the device influence its wrong functioning. It is not advisable to instal the device in the following cases: if any device part is missing or the device is damaged or deformed. In case of improper functioning of the device contact the producer.





#### MOUNTING, FUNCTIONING

- Disconnect the power supply from the mains by the phase fuse, the circuit-breaker or the switch-disconnector that are joined to the proper circuit,
- Check if there is no voltage on connection cables by means of a special measure equipment.
- Install CAM-01 device in the switchboard on TH-35 DIN rail,
- Connect the cables with the terminals according to installing diagram,
- Switch on the power supply from the mains,
- Adjust voltage threshold that switches on the asymmetry sensor.

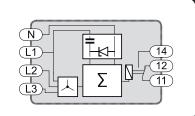
The sensor, after switching on, controls the voltage value of particular phases. The presence of phase voltage is signalled by an appropriate LED diode. In case there is voltage in every phase exceeding the adjusted threshold, The relay is switched on (outputs 11-14 are closed, the motor is switched off, the alarm is switched on). In case there is a lack of any of the phases or there is a voltage drop below the adjusted threshold (voltage asymmetry) the relay is switched off (outputs 11-12 are closed, the motor is switched off, the alarm is switched on). There is a short time delay in switching off the relay (t2 from 1 to 5 sec). The device is resistant to momentary voltage drops. Another motor switch on follows (outputs 11-14 are closed) when the voltage is 10V higher from the adjusted voltage threshold (voltage hysteresis), and after t1 time (from 5sec to 10sec) is over. LED diodes are switched on till every phase voltageis below 50 V.

# CONNECTING PROTECTED CIRCUIT

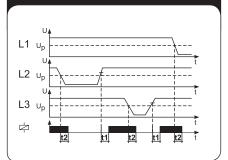
#### **WARNING!**

The relay system is powered from L1 phase. The relay switch off time delay depends on output power connected to a threephase installation. The lack of two phases causes the sensor to switch on.

#### **INNER DIAGRAM**



#### **TIME COURSE**



#### **SIGNALLING**

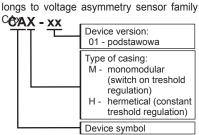
#### **SIGNALLING**

- Phases voltage has the appropri-
- ate value. The relay is switched on (11-14 contacts are closed) and the device operates properly.
- Total voltage lack on L2 phase. Ó The relay is switched off (11-12

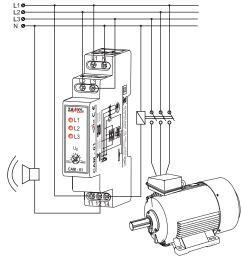
contacts are closed).

#### **PRODUCT FAMILY**

Voltage asymmetry sensor CAM-01 be-



#### **EXAMPLE OF INSTALLATION**



Voltage asymmetry sensor CAM-01 protects the engine from voltage asymmetry or lack of supply phase.

## **DIMENSIONS** 900 ПÎГ

#### **GUARANTEE CARD**

There is 24 months guarantee on the product

- 1. ZMIE ZAMEL SP. J. assures 24 months guarantee for the product.
- 2. The manufacturer's guarantee does not cover any of the following actions:
- a) mechanical damage during transport, loading / unloading or under other circumstances,
  b) damage caused by incorrect product mounting or misuse,
  c) damage caused by unauthorised modifications made by the PURCHASER or any third parties to the product or any other devices needed for the product functioning,
- d) damage caused by Act of God or any other incidents independent of the manufacturer.

  The PURCHASER shall lay any claims in writing to the dealer or ZMIE ZAMEL SP. J.
- ZMIE ZAMEL SP. J. is liable for processing any claim according to current Polish legislation.
   ZMIE ZAMEL SP. J. shall process the claim at its own discretion: product repair, replacement or money return.
   The manufacturer's guarantee is valid in the Republic of Poland.
- The PURCHASER's statutory rights in any applicable legislation whether against the retailer arising from the purchase contract or otherwise are not affected by this warranty.

Salesman stamp and signature, date of sale