

ZAMEL Sp. z o.o.

za/eL

ul. Zielona 27, 43-200 Pszczyna, Poland Tel. +48 (32) 210 46 65, Fax +48 (32) 210 80 04 www.zamelcet.com, **e-mail:** marketing@zamel.pl

DESCRIPTION

The ED-1 electromechanical bell may be used in various systems, where acoustic signalling is needed (e.g. phase decay signalling). The bell is designed for mounting on TH35 rail.

FEATURES

- ى Electromechanical bell,
- ى Brass bell gong in a plastic casing,
- Designed for acoustic signalling at home and industrial systems,
- Either surface-mounted or TH35 rail mounted,
- ی Double-module casing,
- ى Sound level: approximately 68 dB.

TECHNICAL DATA

ED - 1

Power terminals: L, N

Rated voltage: 230 V~

Rated voltage tolerance: -15 ÷ +10 %

Rated frequency: 50 / 60 Hz

Rated current: 4,5 VA

Switch-ON control: electromechanical bell

Connection terminals quantity: 2

Connection wire section: 0.2 ÷ 2.50 mm²

Operating temperature: 0 ÷ +35 °C

Operating position: optional

Casing fastening: TH 35 rail (accordingly to PN-EN 60715)

Casing IP: IP20 (PN-EN 60529)

Protection class: II

Overvoltage category: ||

Pollution level: 2

Dimensions: double-module (35 mm) 90 x 35 x 66 mm

Weight: 92 g

Standard conformity: PN-EN 60669-1; PN-EN 60669-2-1

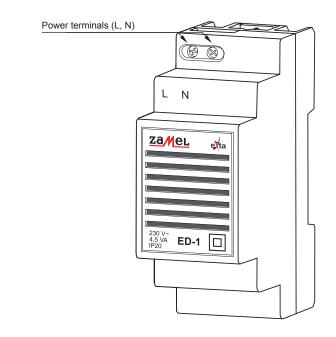
PN-EN 61000-4-2,3,4,5,6,11



The device should be connected to a single-phase system accordingly to current standards. The device connections will be described in this

manual. Only qualified electricians are allowed to mount, connect and adjust the bell. It is necessary to read this manual before the device mounting. Do not disassembly the timer casing or you will lose any warranty rights and expose yourself to the electric shock hazard. Before mounting operation make sure of disconnecting the connection wires from the electric network. Use a crosshead screwdriver of 3.5 mm diameter to mount the device. The bell should be carried, stored and used in an appropriate way. Do not mount the bell in case of any device parts lack, damage or deformation. In case of malfunction please notify the manufacturer.

APPERANCE



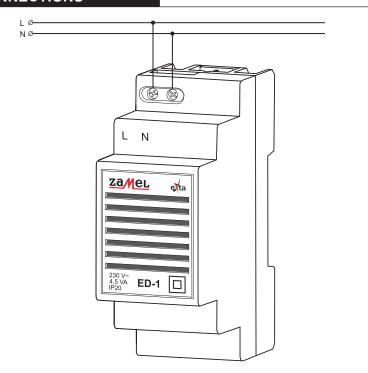
 ϵ

ASSEMBLY, OPERATION

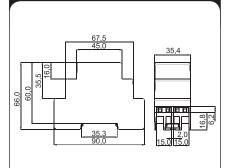
- Disconnect the electric network by means of an appropriate cut-off, current-limiting circuit-breaker or separator.
- Check if there is no any voltage between power leads by means of an appropriate gauge.
- 3. Mount the bell on TH 35 rail.
- 4. Connect the system leads according to the electrical diagram.
- 5. Connect power supply circuit.

The bell is ready to work just right after its appropriate connecting. The bell starts operation after supplying the device. The device generates the sound until it is supplied.

CONNECTIONS

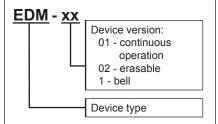


CASING DIMENSIONS

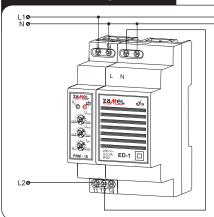


The ED-1 signalling bell is a member of the EDM product family.

PRODUCT FAMILY



APPLICATION

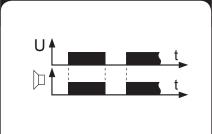


Control and L1 phase voltage drop signalling circuit.

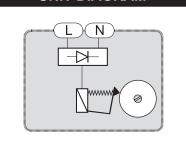
When L1 voltage drops below the value preset on PNM-10 voltage relay (e.g. 200 V) the circuit will switch ON alarm signal (the ED -1 bell).

NOTE: The bell is supplied from L2 phase. Therefore it is necessary to maintain 230 V on this phase.

TIME DIAGRAMS



UNIT DIAGRAM



WARRANTY

The product warranty is for a period of 24 months

- ZAMEL provides a two-vear warranty for its products
- 2. The ZAMEL warranty does not cover: a) mechanical defects resulting from transport, loading / unloading or other circumstances b) defects resulting from incorrect installation or operation of ZAMEL products; c) defects resulting from any changes made by CUSTOMERS or third parties, to products sold or equipment necessary for the correct operation of products sold; d) defects resulting from force majeure or other aleatory events for which ZAMEL is not liable; e) power supply (batteries) to be equipped with a device in the moment of sale (if they appear);
- 3. All complaints in relation to the warranty must be provided by the CUSTOMER in writing to the retailer after discovering a defect.;
- ZAMEL will review complaints in accordance with existing regulations.;
- 5. The way a complaint is settled, e.g. replacement of the product, repair or refund, is left to the discretion of ZAMEL.
- Guarantee does not exclude, does not limit, nor does it suspend the rights of the PURCHASER resulting from the discrepancy between the goods and the contract.

Dealer signature & stamp, purchase date